
IMPACT OF RDP FOR ACHIEVING VIABILITY OF RURAL AREAS IN BULGARIA

Assoc. prof. dr. Zornitsa Stoyanova, Business faculty, UNWE

Assoc. prof. dr. Hristina Harizanova-Bartos, Business faculty, UNWE

Chief assist. prof. Ivelina Petkova, Finance and Accountancy faculty, UNWE




AIM OF THE PAPER

The main aim of the study is: to assess the impact of changes of RDP for achieving viability of rural areas in Bulgaria.

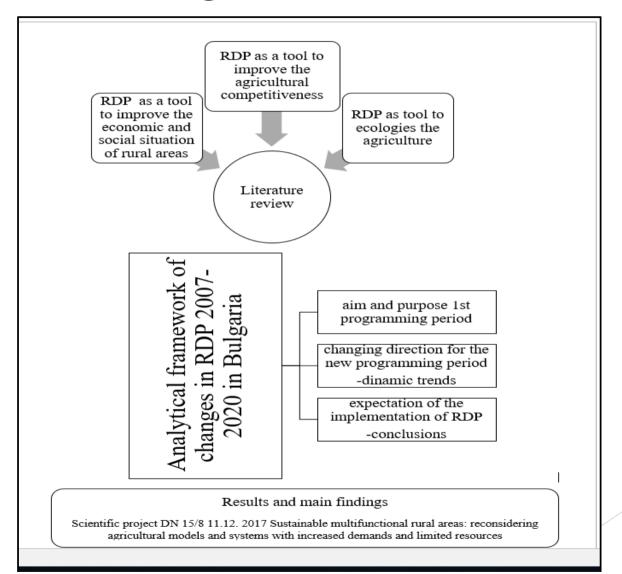



CONTENT:

- ► Methodological framework;
- Literature review of the role of the policy of RDP;
- ▶ Impact of the changes of RDP for reaching viability of rural areas;
 - ► Socio-economic development of Bulgaria
 - ▶ Changes in RDP 2007-2020 in Bulgaria;
 - ▶ Dynamics of RPD in Bulgaria 2007-2017;
 - ▶ Funds allocated for the period 2021-2027;
- ▶ Conclusions and policy recommendations for achieving viable rural areas.



Methodological framework





LITERATURE REVIEW OF THE ROLE OF THE POLICY OF RDP

RDP as a tool to improve the social situation of rural areas

• socio and cultural and service dimension (comuniti life, traditions, social infrastructure, cultural and leisure activities;

- attractiveness of rural areas;
- village renewal;
- off farm income;
- etc.

RDP as a tool to improve the agricultural competitiveness and economic results

- security of the income;
- decent revenue of agricultural activities;
- reducing the impact of agricultural risk;
- improved access to markets of inputs and outputs.
- etc.
- conservation and upgrading the environment;
- protecting the environment;
- reducing pollutions from agricultural activities.
- biodiversity conservation;
- landscape protection
- etc.

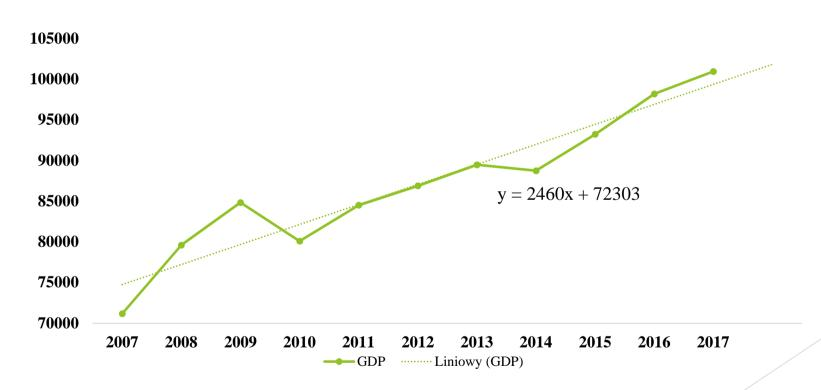
RDP as tool to ecologies the agriculture

LITERATURE REVIEW OF THE ROLE OF THE POLICY OF RDP

- * The main focus of agricultural policy in many European countries continues to support prices and incomes, although there is a tendency to adopt a wide range of policy measures that directly address economic sustainability in rural areas or to ensure that they continue to contribute to the supply of resources from rural areas.
- * Applied agricultural policies support production diversification in agriculture to achieve poverty reduction.
- * As a result of applied agrarian policies and investment support, there is a positive impact on farm incomes and the environment as well as on enhancing environmental awareness among farmers.
- * Agrarian policies have a positive impact on the diversification of agricultural activities in rural areas and rural landscapes.

STATE AND DEVELOPMENT OF AGRICULTURAL SECTOR IN BULGARIAN ECONOMY

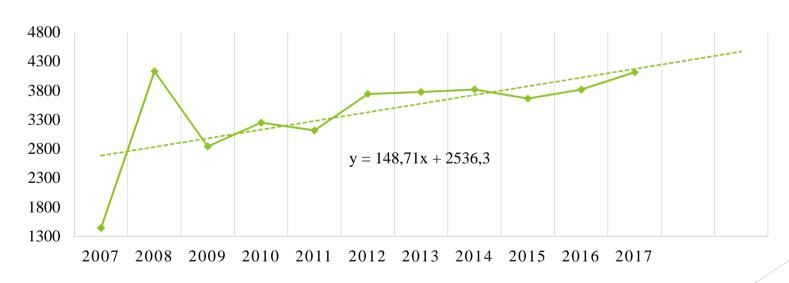
State and development of the national economy, macroeconomic framework



Source: NSI, 2007-2018

PLACE OF THE AGRICULTURAL SECTOR IN THE NATIONAL ECONOMY





Source: NSI, 2007-2018

Last 5 years the share of agricultural GDP according to other sectors is stable around 4.8%

AVERAGE ANNUAL INCOME PER HOUSEHOLD MEMBER 2007-2016



Average annual income per household member, BGN

MEASURES 2007-2013	MEASURES 2014-2020
111 Training, Information and Diffusion of Knowledge 112 Setting up of Young Farmers 114 Use by farmers and forest holders of advisory services (years 2010-2013) 121 Modernisation of agricultural holdings 122 Improving the economic value of the forests 123 Adding value to agricultural and forestry products 141 Semi-subsistence farming 142 Setting up producer groups 143 Provision of farm advisory and extension services in Bulgaria and Romania 211 Natural handicap payments to farmers in mountain areas 212 Payments to farmers in areas with handicaps, other than mountain areas 213 Natura 2000 payments and payments related to Directive 2000/60 / EC (WFD) 214 Agri-environmental payments 223 First afforestation of non-agricultural land 226 Restoring forestry potential and introducing prevention actions 311 Diversification into non-agricultural activities 312 Support for the creation and development of micro-enterprises 313 Encouragement of tourism activities 321 Basic services for the economy and rural population 322 Village renewal and development 41 Implementation of the local development strategies: 411 Improving the competitiveness of the agricultural and forestry sector 412 Improving the environment and the countryside 413 Quality of life in rural areas and diversification of the rural economy 421 Inter-territorial and trans-national cooperation 431 Running costs, acquisition of skills and animation Technical assistance	Measure 1 Transfer of knowledge and awareness actions Measure 2-Consultancy, farm management services and farm replacement Measure 4- Investments in physical assets Measure 6-farm development and business Measure 7 Basic services and village renewal in rural areas Measure 8 Investments in the development of forest areas and improve the viability of forests Measure 9 Creating producer groups and organizations. Measure 10 Agroecology and climate Measure 11 Organic Farming. Measure 12 Payments on "Natura 2000" and the Water Framework Directive. Measure 13 Payments to areas facing natural or other specific constraints. Measure 14 Animal Welfare. Measure 15 Environmental services and climate in forestry and forest protection. Measure 16 Collaboration. Measure 17 Risk Management. Measure 19 Leader Measure 20 Technical Assistance.

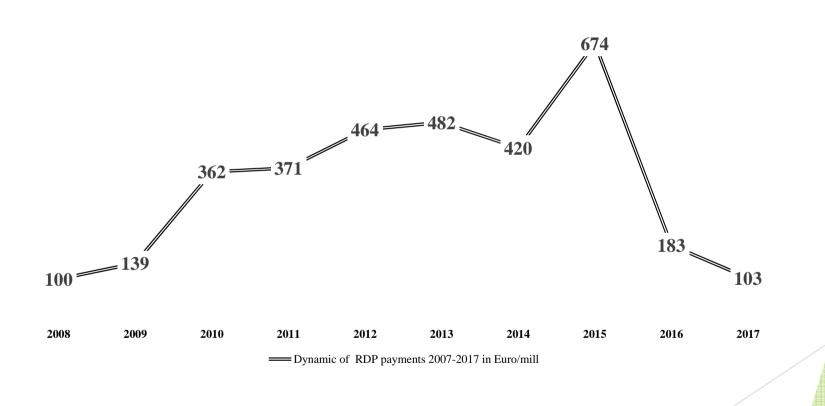
Assimilation of the RDP 2007-2013 by measures

	Measure	Budget EAFRD	% Assimilation	Funds paid out of the EAFRD
M111	Training, Information and Diffusion of Knowledge	7 424 000.00 €	98.72%	7 328 665.37 €
M112	112 Setting up of Young Farmers	95 100 000.00 €	97.08%	92 325 515.39 €
M114	114 Use by farmers and forest holders of advisory services (years 2010-2013)	81 000.00 €	36.88%	29 869.99 €
M121	Modernisation of agricultural holdings	433 366 038.00 €	99.35%	430 550 921.33 €
M122	Improving the economic value of the forests	445 000.00 €	95.52%	425 085.75 €
M123	Adding value to agricultural and forestry products	167 082 500.00 €	101.04%	168 818 773.38 €
M141	Semi-subsistence farming	36 116 000.00 €	99.28%	35 855 472.10 €
M142	Setting up producer groups	196 000.00 €	48.64%	95 334.52 €
M143	Provision of farm advisory and extension services in Bulgaria and Romania	4 819 468.00 €	100.24%	4 830 988.17 €
M211	Natural handicap payments to farmers in mountain areas	134 900 000.00 €	99.88%	134 741 648.07 €
M212	Payments to farmers in areas with handicaps, other than mountain areas	42 130 000.00 €	99.91%	42 091 238.97 €
M213	213 Natura 2000 payments and payments related to Directive 2000/60 / EC (WFD)	40 780 000.00 €	99.88%	40 730 540.82 €
M214	Agri-environmental payments	379 300 000.00 €	100.04%	379 449 993.49 €
M223	First afforestation of non-agricultural land	6 450 000.00 €	77.48%	4 997 439.92 €
M226	Restoring forestry potential and introducing prevention actions	12 370 000.00 €	101.58%	12 565 878.11 €
M311	Diversification into non-agricultural activities	60 147 500.00 €	97.22%	58 473 897.87 €
M312	Support for the creation and development of micro-enterprises	88 630 000.00 €	97.09%	86 049 180.35 €
M313	Encouragement of tourism activities	19 150 000.00 €	97.05%	18 585 672.62 €
M321	Basic services for the economy and rural population	610 953 665.00 €	97.84%	597 771 631.97 €
M322	e i	164 000 000.00 €	98.63%	161 760 905.68 €
M411	Improving the competitiveness of the agricultural and forestry sector	8 565 135.00 €	99.34%	8 508 713.14 €
M412	Improving the environment and the countryside	401 982.00 €	100.76%	405 027.26 €
M413	Quality of life in rural areas and diversification of the rural economy	22 832 884.00 €	98.48%	22 486 797.26 €
M421	Inter-territorial and trans-national cooperation	270 000.00 €	90.62%	244 682.30 €
	Running costs, acquisition of skills and animation	10 640 000.00 €	99.99%	10 638 673.59 €
M511	Technical assistance	31 300 000.00 €	97.47%	30 506 926.80 €
M611	Supplements to direct payments	123 386 000.00 €	99.99%	123 377 044.75 €
	Total	2 500 837 172.00 €	98.91%	2 473 646 518.97 €

Assimilation of the RDP 2014-2013 by measures

		Measure	Budget EAFRD	% Assimilation	Funds paid out of the EAFRD till 30.12.2016, in euro
2	2.1.1	Consultancy, farm management services and farm replacement	1 414 435.01 €	55.82%	789 476.55 €
4	4.1	Support for investments in agricultural holdings	160 429 966.25 €	17.47%	28 032 551.48 €
4	4.2	Support for investment in the development of agricultural products	111 654 565.91 €	1.98%	2 213828.47 €
6	6.3	Start-up support for the development of small farms.	26 487 115.25 €	17.33%	4 589 903.52 €
6	6.1	Start-up support for young farmers	35 208 977.91 €	72.98%	25 695 235.12 €
8	8.1	Investments in the development of forest areas and improve the viability of forests	3 534 785.77 €	5.50%	194 402.41 €
9		Creating producer groups and organizations	3 587 458.84 €	0.65%	23 186.51 €
10 10		Agroecology and climate Agroecology and climate	85 647 817.77 €	25.35%	4 371 454.43 € 17 342 957.20 €
11		Organic Farming	58 132 262.50 €	18.97%	11 029 729.95 €
12	213	Payments on "Natura 2000" and the Water Framework Directive	47 092 626.04 €	39.25%	35 872.45 €
12		Natura 2000	47 092 020.04 €	39.2370	18 446 588.50 €
13		Payments to areas facing natural or other specific constraints.	93 161 938.85 €	35.04%	32 641 997.80 €
19	19.1	Leader	2 193 372.53 €	9.53%	208 941.61 €
20		Technical Assistance	19 170 300.64 €	16.22%	3 108 539.83 €
		TOTAL	647 715 623.27 €	22.96% *	148 724 665.83 €

Dynamic of RDP payments in Bulgaria 2007-2017 in Euro/mill



Funds allocated to the Member States for the period 2021-2027 at current prices in million EUR

Country	Direct payments	Markets	Rural areas	Total
BE	3 399.2	3.0	470.2	3 872.4
BG	5 552.5	194.5	1 972.0	7 719.0
CZ	5 871.9	49.5	1 811.4	7 732.9
DK	5 922.9	2.1	530.7	6 455.6
DE	33 761.8	296.5	6 929.5	40 987.8
EE	1 243.3	1.0	615.1	1 859.4
IE	8 147.6	0.4	1 852.7	10 000.7
EL	14 255.9	440.0	3 567.1	18 263.1
ES	33 481.4	3 287.8	7 008.4	43 777.6
FR	50 034.5	3 809.2	8 464.8	62 308.6
HR	2 489.0	86.3	1 969.4	4 544.6
IT	24 921.3	2 545.5	8 892.2	36 359.0
CY	327.3	32.4	111.9	471.6
LV	2 218.7	2.3	821.2	3 042.1
LT	3 770.5	4.2	1 366.3	5 140.9
LU	224.9	0.2	86.0	311.2
HU	8 538.4	225.7	2 913.4	11 677.5
MT	31.6	0.1	85.5	117.1
NL	4 927.1	2.1	512.1	5 441.2
AT	4 653.7	102.4	3 363.3	8 119.4
PL	21 239.2	35.2	9 225.2	30 499.6
PT	4 214.4	1 168.7	3 452.5	8 835.6
RO	13 371.8	363.5	6 758.5	20 493.8
SI	903.4	38.5	715.7	1 657.6
SK	2 753.4	41.2	1 593.8	4 388.4
FIN	3 567.0	1.4	2 044.1	5 612.5

Conclusions and policy recommendations for achieving viable rural areas

- ❖ In the new programming period and the new framework some simplifications of the measures have been introduced in terms of their number and flexibility.
- * Based on the data of the statistics and the conclusions of the literary review it can be concluded that RDP has contributed and helped to:
- increase labor productivity;
- better continuity and rejuvenation of the agrarian sector;
- creating sustainable employment;
- increasing mechanization in the sector;
- renovation of the machinery-tractor park;
- implementation of innovation;
- increase of areas and products with organic production;
- improved infrastructure in rural areas;
- The effects of the program are also reflected in an improved quality of life in rural areas.

Conclusions and policy recommendations for achieving viable rural areas

- Future policy should follow the line to reach:
- rejuvenating the sector;
- decent income from agricultural activities;
- improving the prestige of the sector;
- implementing policies according to the new model of farming activities aimed at environmental protection;
- supporting and promoting diversification and multifunctional production activities;
- helping to increase knowledge in the field of agriculture and the application of innovative practices;
- flexibility in addressing measures to move them into ones that would deliver a sustainable outcome for the whole sector and improve the quality of life in rural areas.

